

## CYTOBANK SCIENTIFIC SERVICES MAXIMIZE YOUR INSIGHTS







## INCREASE YOUR BANDWIDTH AND REDUCE TIME SPENT ON ANALYSIS WITH OUR EXPERTS

Cytobank Scientific Services provide fast, expert analysis of high-parameter, single-cell, bulk and integrated datasets.

#### Our team can offer:

- Novel discoveries with expert machine learning analysis of
  - Single cell data (e.g. flow or mass cytometry)
  - Cross-data type integration
  - Non-cytometry data (e.g., single-cell RNA-seq or CITE-seq data)
- Tailored analysis strategies for your specific experimental considerations
- Customized analysis pipelines and training that you can continue to use in future analysis projects

## With a Cytobank Scientific Services project you get access to:

- Ph.D.-level expertise in bioinformatics, statistics, immunology, and biology
- Experience analyzing data in several translational research areas
- Secure and scalable cloud-computing resources or automated integration with other databases via our Application Programming Interface (API)
- A team with experience in working with big pharma companies, academic institutions, and clinical research centers



## TAILORED ANALYSIS STRATEGIES AND CUSTOMIZED PIPELINES FOR YOUR SPECIFIC EXPERIMENT

#### We can support you with:



#### **Discovery and exploration**

- Identify all possible populations from your panel
- Discover significant biomarkers between groups of samples



#### Guided analysis using prior knowledge

- High-throughput analysis for large scale/ longitudinal studies using templates
- Report defined population abundance/ marker intensity endpoints for clinical studies

Cytobank

Upload data

Quality control Pre-gating viSNE

Population Visualization (Biaxial plots, histograms, heatmaps, viSNE)

Data reporting, sharing, management

**Assisted by Cytobank Scientific Services** 

#### What we help you address:

Project Hurdle	Cytobank Solution
Large panel with hundreds of reportable cell populations	Automated cell identification and phenotyping pipeline
Large project with chaotic data (e.g, CyTOF data)	Systematic & automated QC plan
Biology nested in batch effects	Data normalization & analysis plan to mitigate and assess batch effects
Heterogeneity in cell populations across samples	Selection & implementation of appropriate statistical analysis method
Presence of previously undefined cell populations	Unsupervised machine learning method that doesn't rely on prior knowledge
Repeated analysis using traditional, manual methods	Automate templated analysis and reporting

## MAKE OUR TEAM AN EXTENSION OF YOUR TEAM

## Consultation

We'll start by scheduling a consultation to learn about your data, experiment setup, overall project goals, and the discoveries you'd like to make.

- Scientific questions and/or clinical research context
- Overall analysis goals
- · Experimental and data details
- Special considerations

## **Proposal**

Our team will outline proposed project phases for the analyses to be performed and deliverables.

- Outline of overall project goals
- · Project deliverables and budget
- Approximate timeline for completion

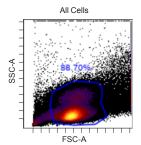


Work Together with Experts to Achieve the Best Results


### **Iterative Phased Work**

Our experts will conduct analyses, interpret data, generate figures and reports and will meet with your team to discuss results and insights and update future steps. We leverage iterative phased work to be able to closely align with our customers.

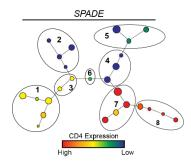
Data Quality
Control &
Preprocessing



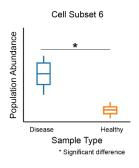
Dimensionality
Reduction & Data
Visualization



Cell Subset
Identification
i.e. Clustering



4 Statistical Analysis





## **Results Delivery**

All project materials and custom deliverables can be accessible online on your secure Cytobank cloud\*. These can include:

- Data organized in the Cytobank cloud with a guide to easily navigate the steps of the analysis that empowers you to reproduce the results
- Summary figures and reports provided in PowerPoint and/or PDF format
- R scripts to run automated analysis or data integration pipelines
- Written Standard Operating Procedures (SOPs) for running analysis pipelines
- User training



 $<sup>^{*}</sup>$  We'll grant you temporary access to a server in case you don't work in Cytobank during the course of the project.

# YOU CAN ACCESS A BROAD SPECTRUM OF EXPERTISE

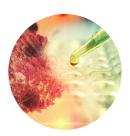
### Research Areas



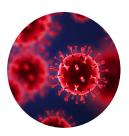




Immunology



Immunotherapy



Infectious disease



Neurodegenerative disease

## **Data Types**

- High parameter mass or fluorescence
- Single-cell RNA data
- CITE-Seq data
- Solid tumor, blood tumor, cell lines
- Multiple panels
- Large, cross-site experiments

## **Analysis Methods**

- Automated cell population identification
- Unbiased rare / novel population identification
- Sample heterogeneity analysis
- Statistical analyses
- Next generation sequencing data read alignment





## THE CONFIDENTIALITY AND SECURITY OF YOUR DATA IS OUR PRIORITY

Beckman Coulter Life Sciences is committed to protecting the confidentiality, integrity and availability of our customers' information. The Cytobank platform includes multiple layers of security to mitigate security threats and to meet the expectations, regulatory, and trust requirements of our customers.

Your Cytobank cloud uses current security technology and practices to protect your data.

Cytobank Scientific Services project plans address key areas:



Confidentiality & need-to-know basis



Data sharing & de-identification



**Data storage** 





Want to get in touch with us to see what we can do for you?

Please fill out your Cytobank Scientific Services request here:

beckman.com/flow-cytometry/software/cytobank-premium/scientific-services



## Choose Beckman Coulter for Benchmark Expertise and Innovation

For over 80 years Beckman Coulter has driven innovation. We remain committed to shaping flow cytometry technology to fit seamlessly into your lab's workflow and to provide an optimal user experience. When you choose a Beckman Coulter solution you receive a high level of expertise, innovation, and quality assurance.

Contact your local Beckman Coulter sales representative.

beckman.com



For research use only. Not for use in diagnostic procedures.

© 2020 Beckman Coulter and Beckman Coulter Life Sciences. All rights reserved. Beckman Coulter, the stylized logo, and the Beckman Coulter product and service marks mentioned herein are trademarks or registered trademarks of Beckman Coulter, Inc. in the United States and other countries. All other trademarks are the property of their respective owners.